

Excavator Teledipper Excavator Telescopic Boom Telescopic Arm For Construction

Basic Information

- Place of Origin:
- Brand Name:
- Certification:
- Model Number:
- Minimum Order Quantity: 1 set / piece
- Price:
- Packaging Details:
- Delivery Time:
- Payment Terms:
- Supply Ability:



Product Specification

- Efficiency:
- Cylinder:
- Material:
- Maintanment:
- Bucket:
- Digging Depth(m):
- Highlight:

High Efficiency, High Effective

China, Guangdong Province

USD 129.00-USD13999.00

bubble / wooden cases/ others as you

Co. Ltd

SSB081

request

T/T, L/C

5-20/works

5 sets per week

CE, patent, ISO

Kaiping Zhonghe Machinery Manufacturing

- High Quality Cylinders, Famous Brand Cylinders
- BS900E, Lighter And Stronger
- Easy Maintanment, Add Lubricant Regularly
- Clamshell Bucket / Hydraulic Grapple
- 18m 20m 25m 30m 32m
 - Telescopic Boom Telescopic Dipper Arm, Excavator Telescopic Dipper Arm, Construction Telescopic Dipper Arm



More Images



Product Description

25m 30m 32m Excavator Teledipper Telescopic Excavator

Introduction of excavator teledipper:

The clamshell telescopic arm excavator represents a cutting-edge advancement in excavation and material handling technology. This specialized equipment is equipped with a distinctive clamshell bucket that opens and closes, enabling it to effectively scoop, lift, and transport a variety of materials. This feature makes it particularly suited for applications such as dredging, landscaping, and construction. The telescopic arm enhances its reach and versatility, allowing operators to easily access challenging areas. Constructed from durable materials and utilizing state-of-the-art hydraulic systems, this excavator offers smooth operation and precise maneuverability, making it an essential asset for projects that demand both strength and accuracy. Its adaptability to different working environments significantly boosts productivity and efficiency on any job site.

Suitable excavators for telescopic excavator : Sany, hitachi, komatsu, zoomlion, kobelco, etc

Specification detail of one set of excavator teledipper:


specification detail of one set of excavate										
Digging	Excavator	Clamshell								
Depth(m)	Model(ton)	Bucket(cbm)								
12		0.6								
14	20-25T	0.4								
16	-20-251	0.4								
18		0.4								
20	26-28	0.6								
20-22m	30-33T									
	35-38T	1.5cbm								
-	30-33T									
25m	35-38T	_								
	35-38T	2.2cbm								
	40-50T									
		1.5cbm								
		1.5cbm								
	36-50T	2cbm								
26-30m	30-301	2cbm								
20-3011		2.2cbm								
		2.2cbm								
	40-50T	2.2cbm								
31-32m	40-50T	2.2cbm								
		2.5cbm								

Welcome to send your excavator model to us for double check. Suitable length and model drawing will be sent soon. Whatsapp: <u>+86 13822325403</u>



16m Telescopic Arm

32m Telescopic Arm



	17	5	Pr.	105	12m	14n	16n	180		165
		Ħ	Ħ						+	14m
	È	Ħ	Ħ						+	12%
	\$	Ħ	Ħ						+	10m
	1	Ħ	Ħ						+	0m
A		1	Π						1	6m
	P	Ĩ	Ħ	-	+	-		-	+	4m
									1	24
0 0		-	1		-		8		+	ground
	N	B	Π		-				+	-27
+++		T1	Π	-	+	-			+	-4n
		1		-				-	+	-6m
+++		++	H	-	+	-		-	+	-Bn
				-	-	-		-	+	-10m
			Η		-	-			+	-124
				-	-			-	+	-14%
				-	-				+	-16=
					-	-	-	-	+	-18*
									\pm	-20n
					-				+	-22n
_									+	-24n
_									+	-26n
									+	-28n
	4				\pm				+	-30n
		71			1		1	_	_	-32n

Excavator teledipper 's Production Details:

* High Precision make sure the excavator teledipper is installed on the excavator sutiably

16000m

7095mr

8801mm

13340n

13586m

8044mm

6150mm

8087mm

- * Premium material make the excavator teledipper work high efficiency
- * Excellent design make the excavator teledipper work stably and high efficiency



Double-sided boring lathe




After the excavator boom and arm are assembled, the pins on the boom are drilled to ensure that the pins on the boom are parallel to each other and the cross section of the pin hole is perpendicular to the pin. The double -sided boring machine of the boom makes the hole position more accurate and the quality higher.





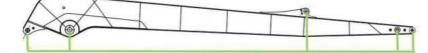




Make sure the cross section of the pin hole is perpendicular to the shaft.



Make sure the axis is parallel to the axis



Make sure the cross section of the pin hole is perpendicular to the shaft







Premium Welding Wire Jinqiao Welding Wire

Certifications of clamshell telescopic arm excavator:

3 128 *1 1111 SO in the second 000 ----- (E) mar CE date 6 : IPI 南 識 --3:05 LE STATULT s 85 -- (6 0 de 1+2-1 中心 1+14

4. Certifications

Kaiping Zhonghe Machinery's introduction: * Experienced *Professional *Strict

Introduction of Kaiping Zhonghe Machinery



30 senior Designers



